

OVSPxBCR4 Series

Features:

- Robust energy-efficient design with long operating life
- Low thermal resistance
- High luminous intensity
- Optional optics to suit application



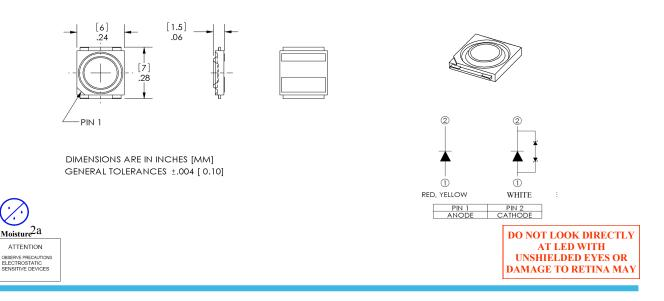
Description:

The OVSPxBCR4 Series is an energy-efficient packaged LED source that offers high luminance, and a long operating lifespan. These devices offer a 120° viewing angle and an ultra-low profile (1.5mm) making them highly suitable for conventional lighting and specialized applications. Optional optics are offered to suit application. Please contact OPTEK for more information.

Applications:

- Automotive exterior and interior lighting
- Architectural indoor and outdoor lighting
- General lighting
- Electronic signs and signals

Part Number	Viewing Angle	Material	Emitted Color	Typical Luminous Flux (lm)	Lens Color
OVSPRBCR4		AllnGaP	Red	42	Water Clear
OVSPYBCR4	120°	AllnGaP	Yellow	34	Water Clear
OVSPW1BCR4	OVSPW1BCR4		White	90	Water Clear



General Note

TT Electronics reserves the right to make changes in product specification without notice or liability. All information is subject to TT Electronics' own data and is considered accurate at time of going to print.



OVSPxBCR4 Series

Electrical Specifications

Absolute Maximum Ratings (T _A = 25° C unless otherwise noted)					
	Red, Yellow	White			
DC Forward Current	400mA	350mA			
Peak Pulsed Forward Current ¹	500mA	1000mA			
Reverse Voltage	12V	Not designed for reverse bias			
Junction Temperature ²	125°C	150°C			
Power Dissipation	1200mW	1200mW			
Storage and Operating Temperature	-40° ~ +100 ° C	-40° ~ +100 ° C			
MSL Level (IPC/JEDEC J-STD-020C)	2a / 672 Hrs	2a / 672 Hrs			
ESD Threshold (HBM)	Class 2	Class 2			

Optical and Electrical Characteristics—Red, Yellow ($I_F = 400 \text{ mA}, T_A = 25^{\circ} \text{ C}$)

SYMBOL	PARAMETER		MIN	ТҮР	MAX	UNITS
V _F	Forward Voltage		2.2	2.5	2.8	V
Φ	Luminous Flux	Red	33	42	54	lm
		Yellow	27	34	42	lm
λ _D	Dominant Wayalangth	Red	620	625	630	nm
	Dominant Wavelength	Yellow	585	591	597	nm
I _R	Reverse Current			100		μA
2 0½	50% Power Angle			120		deg

Optical and Electrical Characteristics—White ($I_F = 350 \text{ mA}, T_A = 25^{\circ} \text{ C}$)

SYMBOL	PARAMETER	MIN	ТҮР	МАХ	UNITS
V _F	Forward Voltage	3.0	3.5	4.0	V
Φ	Luminous Flux	67	90	113	lm
2 0½	50% Power Angle		120		deg

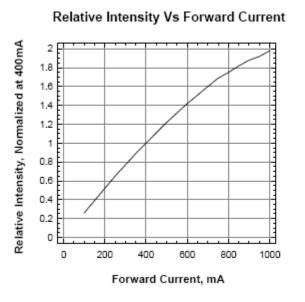
General Note

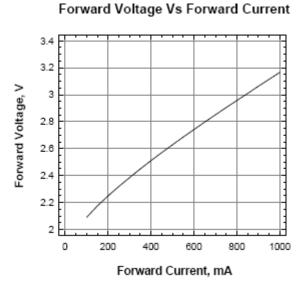
TT Electronics reserves the right to make changes in product specification without notice or liability. All information is subject to TT Electronics' own data and is considered accurate at time of going to print.



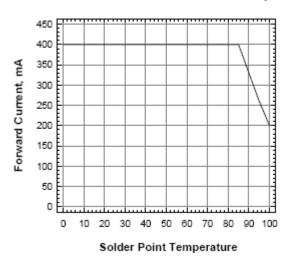
OVSPxBCR4 Series

Typical Electro-Optical Characteristics Curves-Red, Yellow





Maximum Current Vs Solder Point Temperature

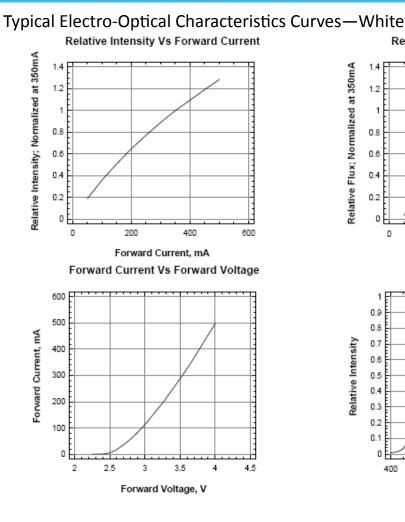


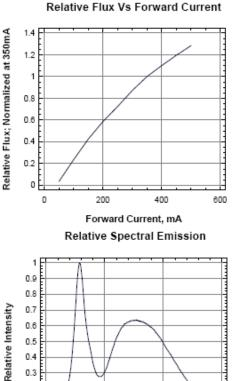
General Note

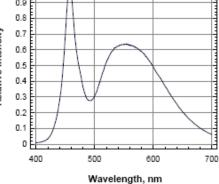
TT Electronics reserves the right to make changes in product specification without notice or liability. All information is subject to TT Electronics' own data and is considered accurate at time of going to print.



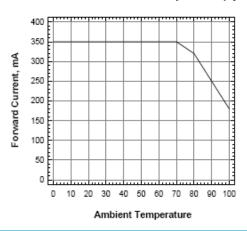
OVSPxBCR4 Series



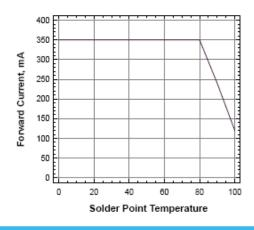




Forward Current Vs Ambient Temperature (Rja=40K/W)



Forward Current Vs Solder Point Temperature



TT Electronics reserves the right to make changes in product specification without notice or liability. All information is subject to TT Electronics' own data and is considered accurate at time of going to print.

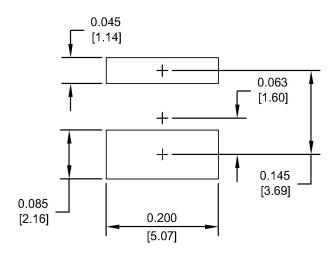
General Note



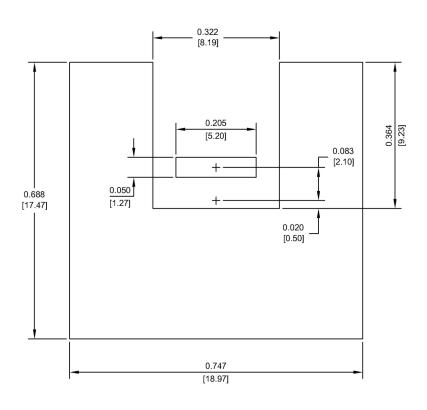
OVSPxBCR4 Series

Solder Pad Design

Metal core circuit board (MCPCB) is highly recommended for high density applications.



Solder Paste Pattern



Copper Pattern

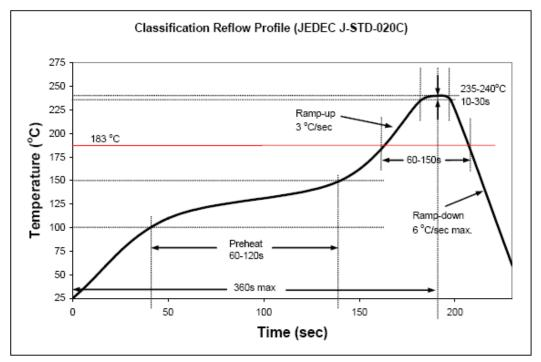
General Note

TT Electronics reserves the right to make changes in product specification without notice or liability. All information is subject to TT Electronics' own data and is considered accurate at time of going to print.

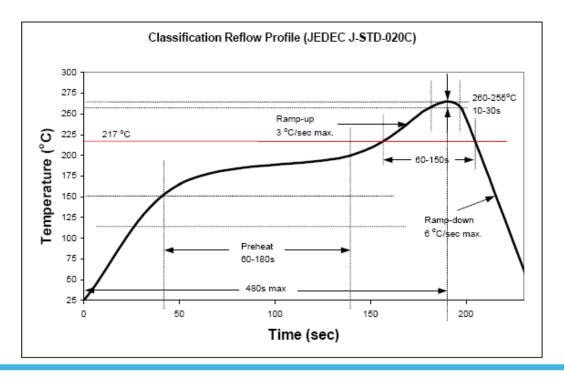


OVSPxBCR4 Series

Recommended Sn-Pb IR-Reflow Soldering Profile.



Recommended Pb Free IR-Reflow Soldering Profile.



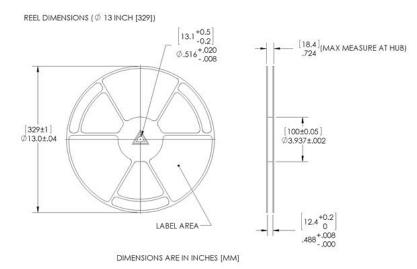
General Note

TT Electronics reserves the right to make changes in product specification without notice or liability. All information is subject to TT Electronics' own data and is considered accurate at time of going to print.

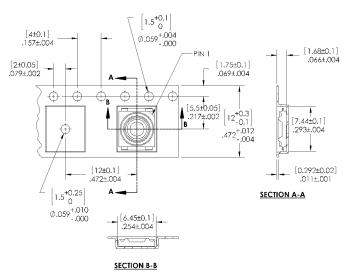


OVSPxBCR4 Series

Reel Dimensions: 13 - inch reel

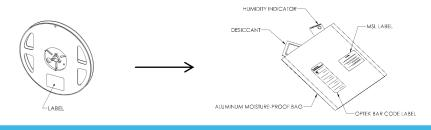


Carrier Tape Dimensions: Loaded quantity 2000 pieces per reel



DIMENSIONS ARE IN INCHES {MM} TOLERANCES ARE \pm .004 [10] UNLESS OTHERWISE SPECIFIED

Moisture Resistant Packaging



General Note

TT Electronics reserves the right to make changes in product specification without notice or liability. All information is subject to TT Electronics' own data and is considered accurate at time of going to print.

Mouser Electronics

Authorized Distributor

Click to View Pricing, Inventory, Delivery & Lifecycle Information:

TT Electronics:

OVSPYBCR4 OVSPBBCR4 OVSPGBCR4 OVSPRBCR4 OVSPW1BCR4